
CATERPILLAR®

C9 MARINE GENERATOR SET

142 ekW 167 ekW

192 ekW

50 Hz, 1500 rpm



CATERPILLAR® ENGINE SPECIFICATIONS

I-6, 4-Stroke-Cycle-Diesel

Emissions	. IMO/EPA Tier 2 compliant
	8.8 L (538 cu. in.)
Rated Engine Speed	
	112 mm (4.41 in.)
Stroke	149 mm (5.87 in.)
Aspiration	. Turbocharged-Aftercooled
Governor	Electronic
Cooling System	Radiator
Refill Capacity	
Cooling System	47.5 L (50.1 qt)
Lube Oil System	32 L (33.8 qt)
Oil Change Interval	500 hr
Caterpillar Diesel Engine	Oil 10W30 or 15W40
Rotation (from flywheel en	d) Counterclockwise
Flywheel and flywheel hou	sing SAE No. 1
Max. Exhaust Backpressure	e 10.0 kPa (40.2 in. water)

STANDARD EQUIPMENT

Air Inlet System

Aftercooler, air cleaner, turbocharger

Control System

Electronic governor, Hydraulically actuated Electronically controlled Unit Injection (HEUITM) fuel system, Electronic Control Unit (ECU), enginemounted 40-pin dedicated customer connector, SAE J1939 data link

Cooling System

Radiator-cooled package (sized for up to 50°C ambient air) incorporating deaeration expansion tank, belt-driven centrifugal jacket water pump and fan

Exhaust System

Manifold and turbocharger, watercooled; 152 mm (6 in) round flanged outlet; elbow, dry

Flywheels & Flywheel Housings

Flywheel, SAE No. 1, 113 teeth; flywheel housing, SAE No. 1

Fuel System

Fuel filter, front service; fuel transfer pump; fuel priming pump

Generator

12 lead reconnectable, 3-phase brushless, separately excited from auxiliary winding to provide 300% short circuit current up to 10 seconds, 2/3 pitch, broad voltage band, IP23 water protection, solid state voltage regulator with integral voltage adjustment, Class H insulation, generator temperature rise exceeds marine society requirements for Class H insulation, 105° C @ 50° C ambient — prime, 85° C @ 50° C ambient — prime connection poles

Instrumentation

Instrument panel, electric service meter, start/stop switch, emergency stop button, maintenance due light, diagnostic light, warning light, maintenance clear switch, 15A breaker

Lube System

Crankcase breather; oil filter, RH service; oil filler, in valve cover; oil level gauge, LH service; oil pan; oil pan drain, LH; lubricating oil; engine oil pump (gear-driven)

Mounting System

Skiddable base frame, front support, anti-vibration isolators between base and engine-generator

General

Torsional vibration damper and guard; paint, Caterpillar yellow; lifting eyes; protective lifting covers; literature; variable engine wiring; battery disconnect switch; plastic wrap packaging

OPTIONAL ATTACHMENTS

Exhaust System

Elbows, pipe, flexible fittings, flange, rain caps, mufflers, shields (shields required to meet MCS certification)

Fuel System

Fuel cooler, flexible fuel lines, fuel temperature sensors, fuel and oil shielding

Lube System

Manual sump pumps, oil filler, duplex oil filters

Marine Classification Society (MCS)

MCS approvable packages available direct from the factory through ABS, BV, DNV, GL, and LR

Power Take-offs

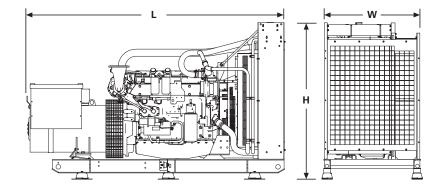
Crankshaft pulley

LEHM7182-00 Page 1 of 2

C9 MARINE GENERATOR SET



142/167/192 ekW



DIMENSIONS

142 ekW (178 kVA), 167 ekW (208 kVA), and 192 ekW (240 kVA) Radiator-Cooled

	142 ekW	2755 mm
Lamenth	(178 kVA)	(108.5 in)
Length	167 & 192 ekW	2765 mm
	(208 & 240 kVA)	(108.7 in)
Width	All	1047 mm
vviatn		(41.2 in)
Hoight	All	1615 mm
Height		(63.6 in)
Mainha (mat)	142 ekW	2091 kg
	(178 kVA)	(4610 lb)
	167 ekW	2176 kg
Weight (wet)	(208 kVA)	(4797.3 lb)
	192 ekW	2241 kg
	(240 kVA)	(4940.6 lb)
	142 ekW	2100 kg
	(178 kVA)	(4620 lb)
Weight (wet)	167 ekW	2185 kg
MCS Specification	(208 kVA)	(4807 lb)
	192 ekW	2250 kg
	(240 kVA)	(4950 lb)

PERFORMANCE DATA

50 Hz Ratings at 1800 rpm

% load	ekW	Lph	gph
142 ekW (0.8 pf) 178 kVA — DM9841			
100	142	41.6	10.8
75	106	31.3	8.3
167 ekW (0.8 pf) 208 kVA — DM9842			
100	167	47.1	12.4
75	124	36.2	9.6
192 ekW (0.8 pf) 240 kVA — DM9839			
100	192	53.7	14.2
75	144	40.8	10.8

RATING CONDITIONS

Power at declared engine speed is in accordance with ISO3046-1:2002E. Caterpillar maintains ISO9001:1994/QS-9000 approved engine test facilities to assure accurate calibration of test equipment. Electronically controlled engines are set at the factory at the advertised power corrected to standard ambient conditions. The published fuel consumption rates are in accordance with ISO3046-1:2002E.

Fuel rates are based on fuel oil of 35° API [16°C (60°F)] gravity having an LHV of 42 780 kJ/kg (18,390 Btu/lb) when used at 29°C (85°F) and weighing 838.9 g/L (7.001 lb/U.S. gal). Additional ratings may be available for specific customer requirements. Consult your Caterpillar representative for additional information.

Performance data is calculated in accordance with tolerances and conditions stated in this specification sheet and is only intended for purposes of comparison with other manufacturers' engines. Actual engine performance may vary according to the particular application of the engine and operating conditions beyond Caterpillar's control.

Power produced at the flywheel will be within standard tolerances up to 49°C (120°F) combustion air temperature measured at the air cleaner inlet, and fuel temperature up to 52°C (125°F) measured at the fuel filter base. Power rated in accordance with NMMA procedure as crankshaft power. Reduce crankshaft power by 3% for propeller shaft power.

CAT, CATERPILLAR, their respective logos, HEUI, "Caterpillar Yellow" and the POWER EDGE trade dress, as well as corporate and product identity used herein, are trademarks of Caterpillar and may not be used without permission.

CATERPILLAR®

C9 MARINE GENERATOR SET

163 ekW 203 ekW 238 ekW

60 Hz, 1800 rpm



CATERPILLAR® ENGINE SPECIFICATIONS

I-6, 4-Stroke-Cycle-Diesel

Emissions	IMO/EPA Tier 2 and
	CCNR Stage II compliant
Displacement	8.8 L (538 cu. in.)
Rated Engine Speed	1800
Bore	
Stroke	149 mm (5.87 in.)
Aspiration	
Governor	Electronic
Cooling System	Radiator
Refill Capacity	
Cooling System	47.5 L (50.1 qt)
Lube Oil System	32 L (33.8 qt)
Oil Change Interval	500 hr
Caterpillar Diesel Engine	Oil 10W30 or 15W40
Rotation (from flywheel end	d)Counterclockwise
Flywheel and flywheel hous	sing SAE No. 1
Flywheel Teeth	
Max. Exhaust Backpressure	10.0 kPa (40.2 in. water)

STANDARD EQUIPMENT

Air Inlet System

representation only, and may not show optional attachments.

Image is a

Aftercooler, air cleaner, turbocharger

Control System

Electronic governor, Hydraulically actuated Electronically controlled Unit Injection (HEUI™) fuel system, Electronic Control Unit (ECU), enginemounted 40-pin dedicated customer connector, SAE J1939 data link

Cooling System

Radiator-cooled package (sized for up to 50°C ambient air) incorporating deaeration expansion tank, belt-driven centrifugal jacket water pump and fan

Exhaust System

Manifold and turbocharger, watercooled; 152 mm (6 in) round flanged outlet; elbow, dry

Flywheels & Flywheel Housings

Flywheel, SAE No. 1, 113 teeth; flywheel housing, SAE No. 1

Fuel System

Fuel filter, front service; fuel transfer pump; fuel priming pump

Generator

12 lead reconnectable, 3-phase brushless, separately excited from auxiliary winding to provide 300% short circuit current up to 10 seconds, 2/3 pitch, broad voltage band, IP23 water protection, solid state voltage regulator with integral voltage adjustment, Class H insulation, generator temperature rise exceeds marine society requirements for Class H insulation, 105° C @ 50° C ambient — prime, 85° C @ 50° C ambient — prime connection poles

Instrumentation

Instrument panel, electric service meter, start/stop switch, emergency stop button, maintenance due light, diagnostic light, warning light, maintenance clear switch, 15A breaker

Lube System

Crankcase breather; oil filter, RH service; oil filler, in valve cover; oil level gauge, LH service; oil pan; oil pan drain, LH; lubricating oil; engine oil pump (gear-driven)

Mounting System

Skiddable base frame, front support, anti-vibration isolators between base and engine-generator

General

Torsional vibration damper and guard; paint, Caterpillar yellow; lifting eyes; protective lifting covers; literature; variable engine wiring; battery disconnect switch; plastic wrap packaging

OPTIONAL ATTACHMENTS

Exhaust System

Elbows, pipe, flexible fittings, flange, rain caps, mufflers, shields (shields required to meet MCS certification)

Fuel System

Fuel cooler, flexible fuel lines, fuel temperature sensors, fuel and oil shielding

Lube System

Manual sump pumps, oil filler, duplex oil filters

Marine Classification Society (MCS)

MCS approvable packages available direct from the factory through ABS, BV, DNV, GL, and LR

Power Take-offs

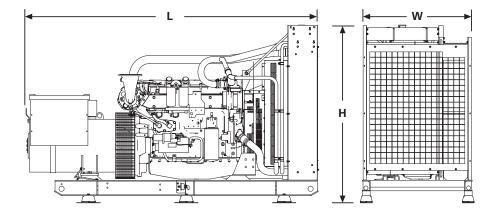
Crankshaft pulley

LEHM7183-00 Page 1 of 2

C9 MARINE GENERATOR SET



163/203/238 ekW



DIMENSIONS

163 ekW (204 kVA), 203 ekW (254 kVA), and 238 ekW (298 kVA) Radiator-Cooled

	163 ekW	2755 mm
Lamenth	(204 kVA)	(108.5 in)
Length	203 & 238 ekW	2765 mm
	(254 & 298 kVA)	(108.7 in)
Width	All	1047 mm
vviatn		(41.2 in)
Height	All	1615 mm
neight		(63.6 in)
Weight (wet)	163 ekW	2091 kg
	(204 kVA)	(4610 lb)
	203 ekW	2176 kg
	(254 kVA)	(4797.3 lb)
	238 ekW	2241 kg
	(298 kVA)	(4940.6 lb)
	163 ekW	2100 kg
	(204 kVA)	(4620 lb)
Weight (wet)	203 ekW	2185 kg
MCS Specification	(254 kVA)	(4807 lb)
	238 ekW	2250 kg
	(298 kVA)	(4950 lb)

PERFORMANCE DATA

60 Hz Ratings at 1800 rpm

% load	ekW	Lph	gph
163 ekW (0.8 pf) 204 kVA — DM9843			
100	163	51.6	13.6
75	122	39.8	10.5
203 ekW (0.8 pf) 254 kVA — DM9844			
100	203	63.5	16.8
75	152	47.6	12.6
238 ekW (0.8 pf) 298 kVA — DM9845			
100	238	68.1	17.9
75	178	51.4	13.6

RATING CONDITIONS

Power at declared engine speed is in accordance with ISO3046-1:2002E. Caterpillar maintains ISO9001:1994/QS-9000 approved engine test facilities to assure accurate calibration of test equipment. Electronically controlled engines are set at the factory at the advertised power corrected to standard ambient conditions. The published fuel consumption rates are in accordance with ISO3046-1:2002E.

Fuel rates are based on fuel oil of 35° API [16°C (60°F)] gravity having an LHV of 42 780 kJ/kg (18,390 Btu/lb) when used at 29°C (85°F) and weighing 838.9 g/L (7.001 lb/U.S. gal). Additional ratings may be available for specific customer requirements. Consult your Caterpillar representative for additional information.

Performance data is calculated in accordance with tolerances and conditions stated in this specification sheet and is only intended for purposes of comparison with other manufacturers' engines. Actual engine performance may vary according to the particular application of the engine and operating conditions beyond Caterpillar's control.

Power produced at the flywheel will be within standard tolerances up to 49°C (120°F) combustion air temperature measured at the air cleaner inlet, and fuel temperature up to 52°C (125°F) measured at the fuel filter base. Power rated in accordance with NMMA procedure as crankshaft power. Reduce crankshaft power by 3% for propeller shaft power.

CAT, CATERPILLAR, their respective logos, HEUI, "Caterpillar Yellow" and the POWER EDGE trade dress, as well as corporate and product identity used herein, are trademarks of Caterpillar and may not be used without permission.